



WOODEN HOMES CITY - BEACH – COUNTRYSIDE PONDEROSA MODELS

The lumber we use guarantee thermal, acoustic comfort, durability and protection for our homes. The way we build is based on traditional carpentry techniques, so buildings must be strong and highly secure.

The woods used are noble, and always in solid form. The fitting system, without the use of staples or nails, guarantees total sealing, in addition to structural security and strength, also guaranteed by the thickness of the solid wood planks that make up the walls: (4.5 cm or 3.5 cm thick) or the use of double wall, which was developed essentially for the northern European countries, in a total of 10 cm.

The geometric design of our components has been studied in order to guarantee quality, durability and the best performance throughout the life of the house.

The use of male / female fittings has been changed in order to obtain a wall that is about 50% more solid than some similar constructions.

The greater depth of the fittings, although requiring a greater amount of wood, makes the joints, in addition to being more resistant, more watertight, thus eliminating the appearance of cracks, warps or kinks that could compromise the house.

The solid wall construction system using Brazilian hardwood has the following advantages over traditional construction:

1. Construction speed.
2. Controlled costs.
3. Use of noble wood, providing comfort and natural beauty
4. Seismic resistance.
5. *Low cost of air conditioning.*
6. Low cost of exterior maintenance.
7. Longer construction life.

The comfort and quality of life provided by a wooden house result from the various benefits that this type of structure has:

**Models Wooden Homes Tropical Ranch
models**



Monte Verde - 91m² / 979.51 sqf



Sao Bernardo - 100m² / 1076.39sqf



Empress - 102m² / 1097.91 sqf



Itapema - 120m² / 1291.66 sqf



Natal - 135m² / 1453.12 sqf



Alcântara - 162m² / 1743.75 sqf

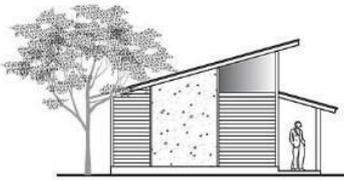


Cuiabá - 238m² / 2561.81 sqf



Ubatuba - 320m² / 3444.45 sqf

Studio Models



Miró Studio - 29m² / 312.15 sqf



Studio Home / Office - 30m² / 322.91 sqf



Olinda Studio - 40m² / 430.55 sqf

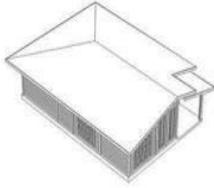
FAMILY ESTATES



BEACH & CITY MODELS



Chagall - 53m² / 570.48 sqf



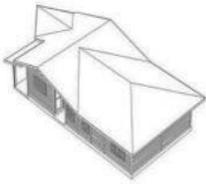
Cézanne - 70m² / 753.47 sqf



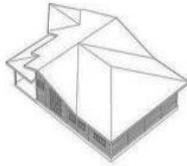
Mondrian - 77m² / 828.82 sqf



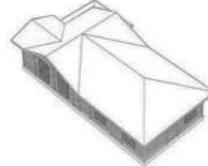
Renoir - 84m² / 904.16 sqf



Portinari - 101m² / 1087.15 sqf



Rossetti - 125m² / 1345.48 sqf



Di Cavalcanti - 154m² / 1657.64 sqf



Michelangelo - 220m² / 2368.06 sqf



Matisse - 84m² / 904.16 sqf



Modigliani - 93m² / 1001.04 sqf



Rousseau - 97m² / 1,044.10sqf



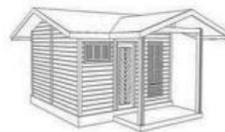
Da Vinci - 100m² / 1076.39 sqf



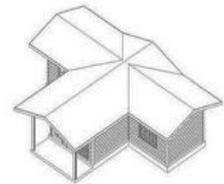
Dalí - 26m² / 279.86 sqf



Goya - 26m² / 279.86 sqf



Miró - 29m² / 312.15 sqf



Monet - 46m² / 495.14 sqf

SALES & DEVELOPMENT

GLOBAL CONTACT CENTER WITHOUT CHARGES



**International Contact Support Center by
International Trade & Export Management ITEM – Canada.** All calls from any area will be directed to our contact center in Canada without any charges for the caller.

You can always send us an email or fill the contact meetings information and quotations as you prefer.

**ROYAL EXPORT & IMPORT CENTER GROUP JOSEPH EDWARDS
BUSINESS CENTER CORP**

Address: 4145 North Service Road, Suite 200
Burlington, On, L7L6A3 – Canada

**U.S.A. MAILING ADDRESS
WELL EXPORT GROUP CORP.
JOSEPH EDWARDS – ROYAL EXPORT GROUP**



WELL EXPORT GROUP CORP
13575 - 58th North #: 318 - Clearwater Florida 33760
JOSEPH EDWARDS BUSINESS CENTER CORP
13575 - 58th North #: 315 - Clearwater Florida 33760

SALES REPRESENTATIVES & NETWORK AGENTS

SWITZERLAND :
NEW GEM INTERNATIONAL SNC: +41 078 837 05 33
BRAZIL- U.S: 1 – 727 – 216.8055 – L.EMMUEL INT'L
CANADA: (514) 907-6966- MONT ROYAL FOOD CENTER
DOMINICAN REPUBLIC:1-829-9461170 – I.T.E.M - CA
ISRAEL: 972-3720007 – A.V.S – HOMES & FOODS
UNITED STATES - MONT ROYAL FOOD CENTER
Miami(FL): 1-305-602-0023
Orlando: (FL): 1-407-439-2052